

AIVISVIVI	
CMP10	Cap. VII • 30
SCREWS AND STUDS	Cap. IV • 21

AM3VM... / AM3VI... modular max pressure valves Cetop 3

AM.3.VM type pressure regulating valves are available with a pressure range of 2 \div 320 bar.

Adjustment is by means of a grub screw or a plastic knob.

Three basic versions are available: - AM3VM on single A or B lines, and on A and B lines, with drainage to T; - AM3VMP on single P line, with drainage to T;

- AM3VI on single A or B lines, and on A and B lines, with crossed drainage on A or B (see hydraulic symbols). All versions can accept three types of springs with calibrated ranges as shown in the specifications.

The cartridge, which is the same for all versions, is the direct acting type CMP10.

For the minimum permissible setting pressure depending on the spring, see minimum pressure setting curve.

360

320 280

240

002 (par) 160

L 120

80

40

0

100

80

60

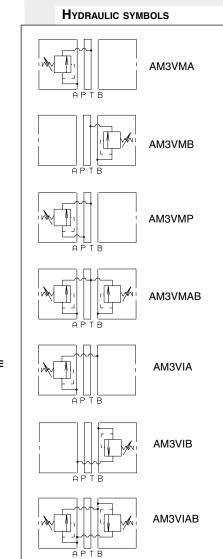
20

0

0

P (bar) ₺ PRESSURE - FLOW RATE

Max. operating pressure		320 bar
Setting ranges:	spring 1	max. 50 bar
	spring 2	max. 150 bar
	spring 3	max. 320 bar
Max. flow		40 l/min
Hydraulic fluids	Mineral oils DIN 51524	
Fluid viscosity		10 ÷ 500 mm ² /s
Fluid temperature		-25°C ÷ 75°C
Ambient temperature		-25°C ÷ 60°C
Max. contamination le	vel class 1	0 in accordance
with NAS 1638 with filter $\beta_{25} \ge 75$		
Weight AM3VMA/B/P.		1,Ž Kg
Weight AM3VMAB		1,3 Kg
Weight AM3VIA/B		2 Kg
Weight AM3VIAB		2,2 Kg




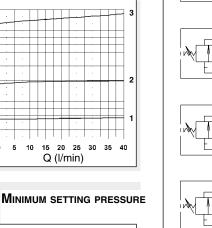
Curves n° 1 - 2 - 3 = setting ranges

20 Q (l/min) 30

10

ORDERING CODE





40





⊕∽

B

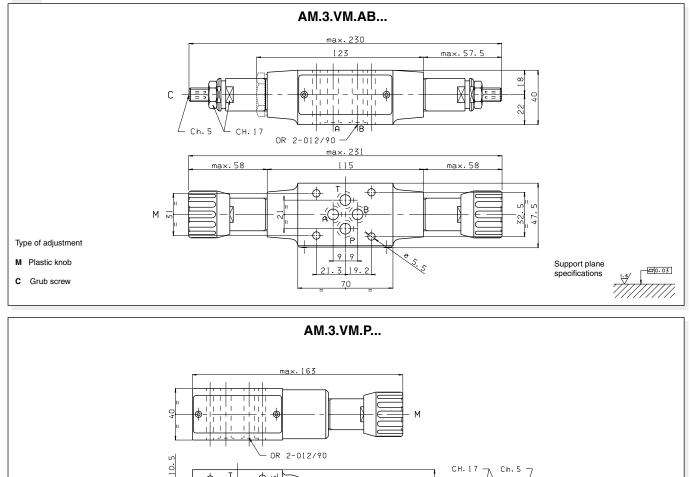
·Ρ

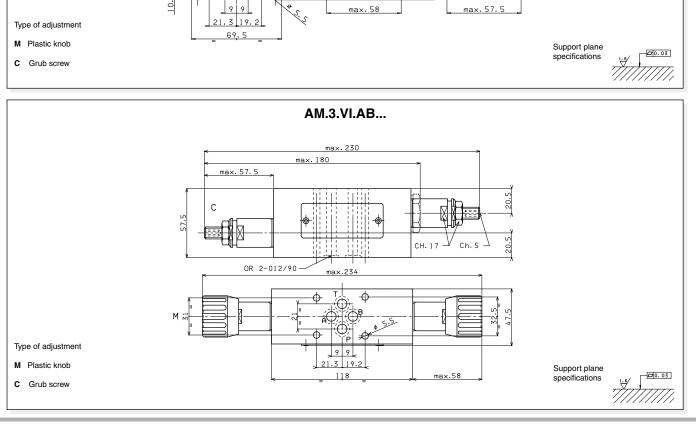
99

21.3 19.2

10.5







max.58

Ь

32 47. С

max.57.5

